






FSH-SMLI

SPECIFICATION SHEET WWW.CONEN-SYSTEMS.COM

FRONT SHELF FOR LIGHT SYSTEM

CONNECTS TO CENTRAL ALUMINUM COLUMN



PRODUCT

Sturdy front shelf can be connected to the central column.

FEATURES

- Compatible with LIGHT (RLI... and CCELWAF) series
- Front shelf connects to the central column
- Steel 2mm
- Powder coated in black, RAL 9005
- Assembly material included
- Carries up to 10 kg

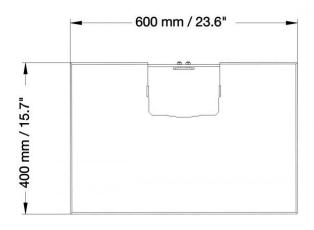


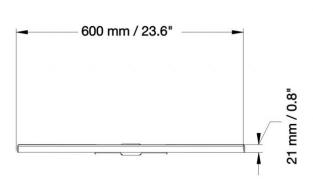


10 kg / 22 lbs

| Item number | FSH-SMLI | |
|------------------------|--|----------------------|
| Load capacity | 10 kg | 22 lbs |
| Width / Height / Depth | 600 mm / 21 mm / 400 mm | 23.6" / 0.8" / 15.7" |
| Weight | 3,8 kg | 8.4 lbs |
| Packages | Package dimensions WxHxD | Package weight |
| FSH-SMLI | 630 x 40 x 430 mm / 24.8 x 1.6 x 16.9" | 4,3 kg / 9.5 lbs |

Dimensions





Conen Systems GmbH

Conenstr. 4 54497 Morbach-Gonzerath Germany T +49 5251 50012-0

E sales@conen-systems.com

www.conen-systems.com

 $\ensuremath{^{\mathbb{C}}}$ Copyright by Conen Systems GmbH

06/16/2025 Page 2/2